

North Carolina Ports Developments

NCLTL Annual Conference June 10, 2022

Topics

- NC Ports Infrastructure Update and Future Planning
- Market Update
- NC Ports Solution & Opportunities

Infrastructure

Capital Improvements

\$256 Million Infrastructure Improvements Plan	
Project	Status
Berth Expansion	Complete
212' Air Draft Clearance	Complete
3 Neo-Panamax Cranes	Operational
Turning Basin Expansion – Phase II	Complete
Container Yard Expansion Master Plan	Underway
Refrigerated Yard Expansion	Phase I Complete / Phase II Underway
Gate Complex + Terminal Operating System + Community Access Portal + Chassis Yard	Operational
Wilmington Harbor Navigation Improvement Project	Conditionally Authorized







Big Ship Experienced



Container Yard Expansion Master Plan

- Building for 1.2M TEU capacity
- Current yard utilization at 50%
- Improvements and enhancements to cranes, gates, berths, TOS, GOS have been completed



New Container Gate Complex

Expanded for Speed with Scale - Operational February 2022



- New terminal and gate operating systems
- Doubled Lane Capacity in step with 1.2M TEU Capacity readiness
- RFID technology, weigh-inmotion scales, optical character recognition
- Proactive Planning +
 Execution with Customer
 Access Portal (CAP)

Refrigerated Capacity Expansion



Project Details

- 760 fixed plugs after Phase 1
- Phase 2 adds 720 additional fixed plugs
- Phase 3 infrastructure
- New RSA (reefer service area)
- Backup Power

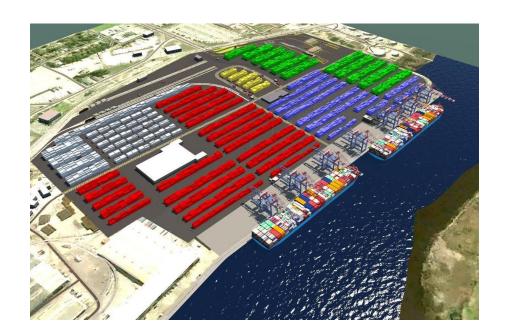
Increased Refrigeration Capacity



Infrastructure Projects

Current Infrastructure Projects

- Burnett Blvd. East property expansion
- F East (5-acre laydown area upgrade)
- TOS warehouse automation project

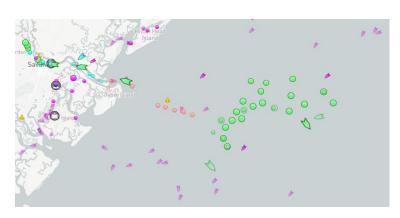


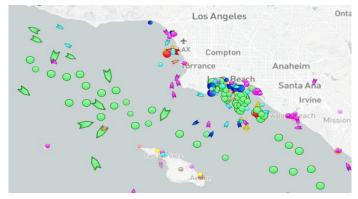
Market Conditions

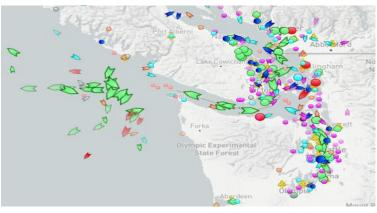
Logistics In The New Normal

- COVID Rebound & Reset
- Ongoing Shift Dynamics
 - 1. Demand, Supply & Consumer Pattern Shifts
 - 2. Organizational & Strategy Shifts
 - 3. Geographic & Model Shifts
- NC Solution & Opportunities

Congestion Requires Change & New Solutions







Gateway Contracting & Diversification

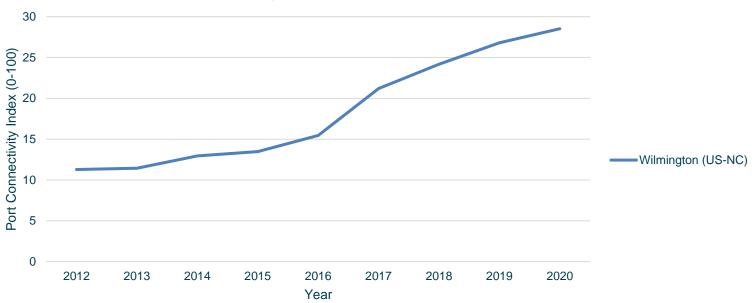
- Market Dynamics
- Risk Mitigation
- Saturated logistics infrastructure
- NC Ports Available Capacity & Best Performance

NC Ports Advantage

Greater Trade Connectivity

 Port of Wilmington is the #1 fastest growing LSCI connectivity index by any U.S. port 2012-2020

Port Liner Shipping Connectivity Index (LSCI) 2012-2020YTD



**Source: The Liner Shipping Connectivity Index (LSCI) - United Nations Conference on Trade + Development

Defining Performance Excellence

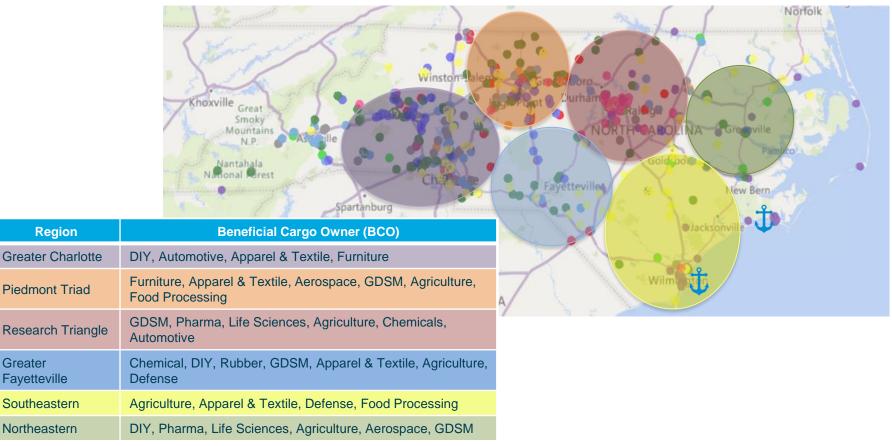
Container Port Performance Index (CPPI)

- #1 North America for ports under 500,000 TEUs annually
- #4 North America
- #49 Globally out of 370 ports
- #1 in North America for Overall Productivity Journal of Commerce (JOC)

Metrics Driven


- Vessel productivity 39 net moves per hour
- Gate productivity Single turn: 19 minutes / Dual turn: 32 minutes

NC Ports Economic Development Alignment



Navigating The New Normal

- Diversification Multi-Gateway Strategies
 - Network balance, resiliency, risk mitigation
- Efficiency & Performance
 - Metrics driven
 - Best on the East Coast (JOC)
- Visibility, Simplicity & Priority
 - 1 port, 1 terminal for containers
- Value Delivery Holistic & Measurable
 - Best customer experience
- Smart Growth
 - NC best gateway & market combination



Looking Toward the Future

- Continued growth of cargo volumes
- Increasing cold storage capacity
- Expand the global coverage of vessel services
- Engage and support state-wide economic development projects
- Develop the talent pipeline
- Build the NC Ports brand

